#### THE ORDNANCE CATALOG

GROUP A

ORDNANCE DEPARTMENT, WASHINGTON, 24 JUNE 1943.

STANDARD NOMENCLATURE LIST NO. A-5

# ORGANIZATIONAL SPARE PARTS AND EQUIPMENT

FOI

# GUN, MACHINE, CAL..30, BROWNING, M1917, AND M1917A1; AND MOUNTS

(Supersedes SNL A-5, 15 August 1941, covering Organizational Spare Parts and Equipment; Changes No. 5, 15 June 1942, covering Organizational Spare Parts and Equipment; Changes No. 7, 21 September 1942; and Changes No. 10, 20 April 1943.)

This is a list of organizational spare parts and organizational equipment (accessories; tools; sighting and fire control equipment; applicable cleaning and preserving materials; and articles for instructional purposes) which are issued to the using arm or service for its use in performing 1st and 2nd echelon maintenance.

Items indicated by (M) are essential to the operation of the material and MUST accompany the material on initial issue.

This standard nomenclature list is supplemental to Tables of Equipment, Tables of Basic Allowances, Tables of Allowances, and Tables of Organization. It is therefore imperative that it be in the hands of all organizations and establishments concerned. Special attention should be given to its distribution.

Standard Nomenclature Lists are published in three separate pamphlets-

- The LIST OF ALL PARTS section—This list will be used for identification and storage purposes only.
- (2) The ORGANIZATIONAL SPARE PARTS AND EQUIPMENT section—which lists items issued to organizations armed with the Gun, Machine, Cal...30, Browning, M1917, and M1917A1; and Mounts.

DISTRIBUTION: Ordnance organizations, establishments and any interested personnel.

Two (2) copies to all units armed with Gun, Machine, Cal..30, M1917, and M1917A1; and Mounts.

Special thanks to the guys 1919a4.com for this document.

For everything 1919 and more - check http://www.1919a4.com



### CONTENTS

(3) The ADDENDUM section—which lists major items, maintenance parts and equipment available for maintenance of the Gun, Machine, Cal..30, Browning, M1917, and M1917A1; and Mounts.

For full information relative to Standard Nomenclature Lists, the procedure followed and the principles employed in their compilation, together with the purposes and uses thereof, see the Introduction to Ordnance Catalog (IOC), the Ordnance Provision System Regulations (OPSR), and the Ordnance Publications for Supply Index (OPSI).

## CONTENTS

	Page
LIST OF FIGURES	. 2
MAJOR ITEMS	. 3
ORGANIZATIONAL SPARE PARTS:	
Parts, spare, Gun, machine, cal30, Browning, M1917 and M1917A1, set	. 4
Parts, spare, Mount, tripod machine gun, cal30, M1917A1, set	
ORGANIZATIONAL EQUIPMENT:	
Gun Accessories	. 5
Mount Accessories	. 6
Antiaircraft Accessories.	7
Pack Transport Accessories	7
Sighting Equipment	7
Fire Control Equipment	. 8
Applicable Cleaning and Preserving Materials	8
Articles for Instructional Purposes	9
AMMUNITION	10
NOTES	11
USE OF PRICES	11

## LIST OF FIGURES

		-
igure No.	p	age
1	Gun, Machine, Cal. 30, Browning, M1917A1	12
2	Mount, Tripod, Machine Gun, Cal30, M1917A1	13
3	Accessories for Gun, Machine, Cal30, Browning, M1917 and M1917A1	14
4	Accessory for Gun, Machine, Cal30, Browning, M1917 and M1917A1	15
5	Accessories for Gun, Machine, Cal30, Browning, M1917 and M1917A1	16
6	Accessories for Gun, Machine, Cal30, Browning, M1917 and M1917A1; and Mount, Tripod, Machine Gun, Cal30, M1917A1.	17
7	Accessories for Gun, Machine, Cal30, Browning, M1917 and M1917A1	18
8	Accessories for Gun, Machine, Cal30, Browning, M1917 and M1917A1	19



### MAJOR ITEMS

Note Symbol		Unit Price
φW	Gun, machine, cal30, Browning, M1917	
φW	Gun, machine, cal30, Browning, M1917A1	
φW	Mount, tripod, machine gun, cal30, M1917A1	

刑

Special thanks to the guys 1919a4.com for this document. For everything 1919 and more - check http://www.1919a4.com

EVE	ORGANIZATIONAL SPARE PARTS								
NOTE SYMBOL	ITEM STOCK NO.	FEDERAL STOCK NO.	FIGURE NO.	PIECE MARK OR DRAWING NO.	NOMENCLATURE	BASIS OF ISSUE	UNIT		
Col. 1	Col. 2	Col. 3	Col. 4	Col. 5	Col. 6	Col. 7	Col. 8		
A-19 A-19 A-19 A-19 A-19 A-19 A-19 A-19	A005 01 00040  A005 01 00180 A005 01 00210 A005 01 00380 A005 01 00490  A005 01 00840 A005 01 00840 A005 01 00940 A005 01 00930 A005 01 00930 A005 01 00960 A005 01 00970	001.3	501. 9	D35388  B147299 A157374 A9262 C64139 C121076 B147212 B131317 B17503 A196284 C8461 B131253 B131255 B147217	(M) BARREL (spare) PARTS, spare, Gun, machine, cal30, Browning, M1917 and M1917A1, set (Consisting of: 1 BOLT, assembly 1 BUSHING, belt feed lever pivot 2 CORK 1 EXTENSION, barrel, assembly (M) 2 EXTRACTOR, assembly (M) 1 HANDLE, bolt (M) 1 LEVER, cocking (M) 2 LEVER, feed, belt, 0.256 stud 1 NUT, belt feed lever pivot bushing (M) 1 PAWL, feed, belt (M) 1 PIN, accelerator, assembly 1 PIN, belt feed pawl, assembly 1 PIN, belt feed pawl, assembly 1 PIN, belt feed pawl (split)	1 Note 1			
A-19 A-19 A-19 A-19 A-19	A005 01 01010 A005 01 01090 A005 01 01170 A005 01 01190 A005 01 01480			A20567 C9186 A20503 A157434 C64136	(M) 1 PIN, cocking lever (M) 2 PIN, firing, assembly 1 PIN, trigger 1 PIVOT, belt feed lever (M) 1 PLUG, water, w/S-hook, ring, cork, and chain,				
A-19 A-19 A-19 A-19 A-19 A-19	A005 01 01780 A005 88 02096 A005 01 01950 A005 01 02090 A005 01 02100 A005 01 02140			B147222 A196283 C64137 B147223 B147224 B147225	assembly 1 ROD, driving spring, assembly 1 SCREW, belt feed lever pivot (M) 1 SEAR (M) 2 SPRING, barrel plunger (M) 2 SPRING, belt feed pawl, 0.032 wire (M) 2 SPRING, belt holding pawl				



A-19 A-19 A-19 A-19 A-19 H-1 M-7	A005 01 02160 A006 01 01275 A005 01 02240 A005 01 02300 A005 01 02320 H001 15 19004	B17513 B212654 B147230 B131265 B147231 BEAX1D	<ul> <li>(M) 2 SPRING, cover extractor</li> <li>(M) 2 SPRING, driving</li> <li>(M) 2 SPRING, locking barrel, 0.208 point</li> <li>(M) 2 SPRING, sear, assembly</li> <li>2 SPRING, trigger pin</li> <li>2 WASHER, lock, Shakeproof, No. 5</li> <li>4 YARN, asbestos, 2 ply, ⅓ in. yd.)</li> <li>PARTS, spare, Mount, tripod, machine gun, cal30, M1917A1, set</li> </ul>
			(None are authorized)

## ORGANIZATIONAL EQUIPMENT

			GUN ACCESSORIES	
			Quantities are per Gun, unless otherwise indicated	
T-5 W A005 06 00020	5	C3951 TM 23-55	(M) BELT, ammunition, cal30, M1917 (250 rds.) BOOK, Field Manual 23-55, Browning, Machine Gun, cal30, M1917	5 \$1.811 Vote 2
T-5 T005 90 29010	4	D44070	(M) BOX, ammunition, M1 (empty) (Note 3)	5
M-3 W M003 01 01930	7	B108828	(M) BRUSH, chamber cleaning, M6	1 .061
M-3 M003 01 02020 3 A-19 M003 01 02480	8-B-992 3	C4035 B147310	(M) BRUSH, cleaning, cal30, M2. CAN, tubular (34 in. diam. x 21/2 in., w/screw-	2 .051
M-3 W M003 01 03160 24	4-C-534 3	C6573	(M) CASE, cleaning rod, cal30, M1	1 1.01
W A005 06 00040	4-C-534 3	C59762	CASE, steam condensing device, cal30	1 1.18
A-19 W A019 01 00530		D35395	CHEST, packing, Browning belt filling machine N	Tote 4 3.591
M-8 W A005 01 00571	8	D28243	CHEST, steel, M5 (STAX1B modified) (accessory	1 2.371
W A005 06 00085	3	D1893	and spare parts) (M) CHEST, water, M1	2 12.90
W A005 06 00130		D30780	COVER, machine gun, M7	1 4.90
A-19   A019 01 00640		D30674	COVER, spare barrel, M9	1 .67

Note 1. One set per two guns.

Note 2. One per packing container. Additional issue by the Adjutant General is as indicated in FM 21-6.

Note 3. Chest, ammunition belt, 250 rds. (49-1-84) may be issued until Box, ammunition, M1 becomes available.

Note 4. One per four guns.

# ORGANIZATIONAL EQUIPMENT (Cont'd)

NOTE SYMBOL	ITEM STOCK NO.	FEDERAL STOCK NO.	FIGURE NO.	PIECE MARK OR DRAWING NO.	NOMENCLATURE Col. 6	BASIS OF ISSUE	UNIT PRICE Col. 8
A-19 W A-19 W A-19 W A-19 J-2 W J-4 W J-4 W J-4 W M-3	A005 06 00150 M003 01 04590 A019 01 00820 A005 06 00240 A019 01 01240 M003 01 10060 J002 02 40130 J004 01 02500 J004 01 02550 M003 01 12690	41-E-557-200 41-P-1992-6 41-P-3560 41-P-3562 41-P-3563 41-R-2330-975 41-R-2567 41-R-2564	3 6 7 5 7 6 8 8 8 7 7	D35394 C59696 C3854 D1804 D1262 C59736 THBX1A TCFX2F TCFX2H TCFX2K B174001 D8237 D8398 D7349 D7389 C68334	GUN ACCESSORIES (Cont'd)  (M) DEVICE, steam condensing ENVELOPE, spare parts, M1  (M) EXTRACTOR, ruptured cartridge, Mk. IV  (M) HIDER, flash, M1923 MACHINE, belt filling, Browning, M1918  (M) OILER, rectangular, 12 oz., w/cap and chain PLIERS, side-cutt., paral-jaw., 6 in. PUNCH, drive pin, 0.08 x ¾ pt. PUNCH, drive pin, 0.12 in. pt. PUNCH, drive pin, 0.18 in. pt. REFLECTOR, barrel, cal.30  (M) ROD, cleaning, jointed, cal.30, M1 ROD, cleaning, cal.30, M2A1  (M) ROLL, spare parts, M13 ROLL, tool, M12  (M) WRENCH, combination, M6	Note : 1   Note : 1	1.8 .2 .2 .2 .2 .2 .1 1.2
A-19 W A-19 W A-19 W A-19 W A-19 W	A005 06 00155 A005 06 00290		6	C73157 D7513 D37915 A165441 A163925	Quantities are per Mount  (M) BAG, tool COVER, cradle, M1  (M) ELEVATOR, gun, cal30 (Note 3)  (M) WRENCH, combination, M5  (M) WRENCH, elevating mechanism, M8	1	



	1 1	ANTIAIRCRAFT ACCESSORIES
L-19 W A005 06 00160 L-19 W A005 06 00280	1-31-4 C102	Quantities are per Gun  These items are issued to Coast Artillery units with the cal30 machine gun, M1917A1 when used for antiaircraft fire.  GUIDE, cartridge belt 1 SIGHT, A.A. front area. 1
1-19 W A003 00 00200		PACK TRANSPORT ACCESSORIES  Quantities are per Gun
M-3 k-19 W A005 06 00030 A-19 W A005 06 00120 W A005 06 00170 W A005 06 00180 W A005 06 00190 W A005 06 00230	8 C59738 C59898 D3930 8 38-1-16 D4801 D5398 D7739 D7738 D3921	BAG, spare parts CASE, steam condensing device COVER, machine gun, M1924  (M) COVER, spare barrel (M) HANGER, ammunition, machine gun, M1 (Cavalry use)  (M) HANGER, ammunition, machine gun, M2 (Infantry use).  (M) HANGER, machine gun, cal30, M5. (M) HANGER, tripod, cal30, M3 ROLL, accessory and spare parts, M1924.
		SIGHTING EQUIPMENT  Organizational spare parts and equipment for the following item is listed in the SNL indicated in parentheses. The quantity is per gun.
F-1 W	22-60	(M) CLINOMETER, machine gun, M1917, complete (SNL F-15) (Note 4)

Note 1. One per four guns.

Note 2. One per two guns.

Note 3. Issued to Infantry and Engineer units only.

Note 4. Required by Infantry and Cavalry.

NOTE SYMBOL	STOCK NO.	FEDERAL STOCK NO.	FIGURE NO.	PIECE MARK OR DRAWING NO.	NOMENCLATURE	BASIS OF ISSUE	UNI
Col. 1	Cel. 2	Cel. 3	Col. 4	Cel. 5	Cel. 6	Col. 7	Col.
F-1 W F-1 W F-2 W F-1 W F-1 W F-69 F-1 W				22-249 22-217 22-61	Organizational spare parts and equipment for the following items are listed in the SNL indicated in parentheses.  Allowances are prescribed in pertinent T/BA's.  BINOCULAR, M13, complete (SNL F-210) CIRCLE, aiming, M1 (SNL F-160) EYEGLASSES, red, M1 (SNL F-74) FINDER, range, 80 cm base, M1914M1 (SNL F-25) INSTRUMENT, angle of site, M1917, complete (SNL F-7) TABLE, firing, FT 0.30-A-4 WATCH, pocket, 15 or more jewel, complete (SNL F-36) WATCH, wrist, 7 or more jewel, complete (SNL F-36)		
K-1 K-1 K-1 K-1					APPLICABLE CLEANING AND PRESERVING MATERIALS  The following items extracted from SNL K-1 are requisitioned as required. See TM 9-850 for usage. CLEANER, rifle bore COMPOUND, rust preventive, light OIL, lubricating, preservative, light PATCHES, cut (canton-flannel)	111	



		ARTICLES FOR INSTRUCTIONAL PURPOSES	
		The items listed hereunder are for training purposes only and will not be taken into the field. Upon permanent change of station involving movement into another Service Command or upon the departure for the theater of operations, units will turn in all equipment held to the commanding officer of the station from which it departs. The receiving officer will make a report to the Service Command Commander without delay, showing number, type and condition of items received.	
T-1 W A005 06 00010 A005 06 00061	C988 B625	25 CARTRIDGE, dummy, cal., 30, M1916 (corrugated) 25 CHART, instruction, BMG, cal., 30, M1917A1 Note 1 (Consisting of: PLATE, No. 1 BMG, cal., 30, M1917 (ORD 10891) PLATE, No. 2 BMG, cal., 30, M1917 (ORD 10892) PLATE, No. 3 BMG, cal., 30, M1917 (ORD 10893) PLATE, No. 4 BMG, cal., 30, M1917 (ORD 10894) DLATE, No. 5 BMG, cal., 30, M1917	
A005 06 00070		(ORD 10896)) CHART, instruction, MG tripod mount, cal30, M1917A1. (Consisting of: PLATE, No. 1 MG tripod mount, cal30, M1917A1 (ORD 11666) PLATE, No. 2 MG tripod mount, cal30, M1917A1 (ORD 11667))	

ORGANIZATIONAL EQUIPMENT (Cont'd)

TA T	$\sim$	1	*	
N	1111	100 MI	lie i	
100	w	60 W	1 39	. 30

Items listed in this SNL will be stored under SNL No. A-5, unless the note symbol indicates otherwise.

- φ) The major item indicated by (φ) is stored, issued and reviewed under "Major Items," SNL A-1. The standard list price given herein is for the major item, without accessories or spare parts and does not include the cost of handling including packing incident to sales or issued with reimbursement.
- (M) Items indicated by (M) are essential to the operation of the materiel and MUST accompany the materiel on initial issue.
- (W) (a) Items indicated by (W) are non-expendable parts and the issue of such items must be in accordance with par. 3b (2), AR 35-6540.
  - (b) Items not marked by (W) are expendable in accordance with AR 35-6620.
- (f) Trainer, machine gun, cal..22, M3 is for use with the M1917A1 cal..30 BMG and issued as follows:

2 per Machine gun platoon

- 1 per Scout car; Car, half-track; Carrier, 81-mm mortar, half-track; Carrier, personnel, half-track, when equipped with Gun, machine, cal., 30, Browning, M1917A1
- sp) The set or sets of spare parts listed herein, when so assembled for initial issues, are considered as units. When requisitioning this set, the components thereof need not be listed.

## USE OF PRICES

(See AR 45-75)

L. H. CAMPBELL, JR., Major General, Chief of Ordnance.

(O.O. 140.2/4481)

Equipment			
BASIS OF ISSUE Col. 7	(f) 500 1 1 1 250 500 1 1 1 1 1 1		
NOMENCLATURE Cal. 6	ARTICLES FOR INSTRUCTIONAL PURPOSES  (Cont'd)  TRAINER, machine gun, cal22, M3 Accessories: (Quantities are per trainer, M3) ADAPTER, belt BAG, metallic belt link BRUSH, cleaning, cal22, M3 CHEST, steel, M6 (STAXID modified) (STAXIAD-w/o tray) (accessory and spare parts) CHUTE, cartridge holder CLIP, belt adapter HOLDER, cartridge ROD, cleaning, cal22, M1 TOOL, cartridge ejecting WRENCH, adj., sgle-end., 4 in.	AMMUNITION	Ammunition for use with this weapon is shown in SNL T-1.
PIECE MARK OR DRAWING NO.	D35485 B147548 D34338 C64179 D28201 C64326 A152916 B147551 C3837 A152919 A13494	AM	
FIGURE NO.			
FEDERAL STOCK NO.			
STOCK NO.			
NOTE YMBOL Col. 1	1.9 W W 4.8 W	(c)	

Special thanks to the guys 1919a4.com for this document. For everything 1919 and more - check http://www.1919a4.com

RA PD 4164

Figure 1-Gun, Machine, Cal..30, Browning, M1917A1

Special thanks to the guys 1919a4.com for this document. For everything 1919 and more - check http://www.1919a4.com

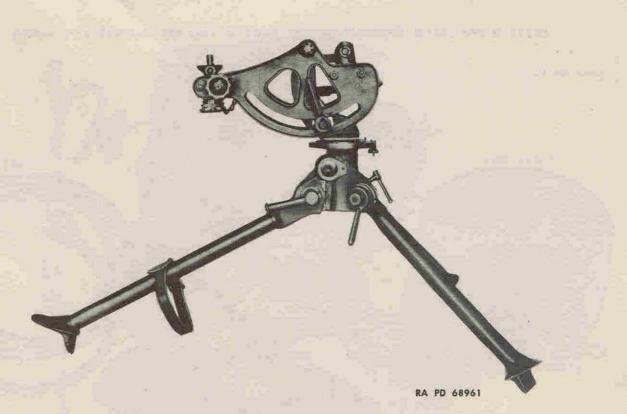


Figure 2—Mount, Tripod, Machine Gun, Cal..30, M1917A1

13

Orgn. Spare Parts and Equipment

Figure 3—Accessories for Gun, Machine, Cal..30, Browning, M1917 and M1917A1

Special thanks to the guys 1919a4.com for this document. For everything 1919 and more - check http://www.1919a4.com

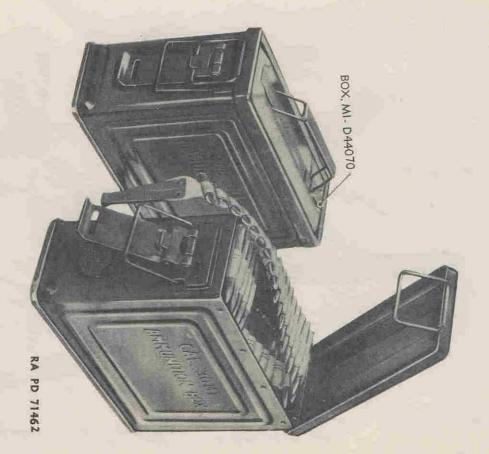


Figure 4—Accessory for Gun, Machine, Cal..30, Browning, M1917 and M1917A1





Figure 5—Accessories for Gun, Machine, Cal..30, Browning, M1917 and M1917A1





ROLL, M13 - D7349



ROLL, M12 - D7389

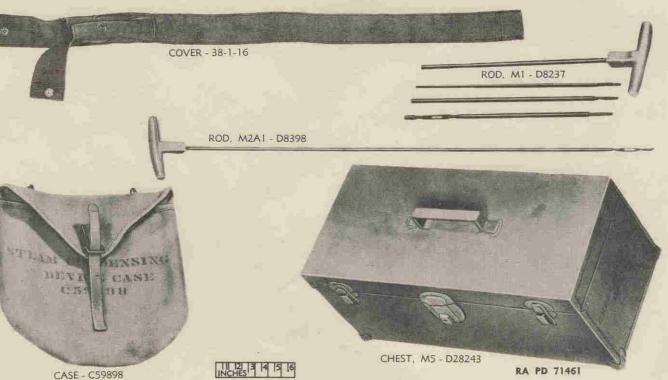


BRUSH, M6 - B108828

HIDER, M1923 - D1804 RA PD 71460

Figure 7—Accessories for Gun, Machine, Cal..30, Browning, M1917 and M1917A1

Special thanks to the guys 1919a4.com for this document. For everything 1919 and more - check http://www.1919a4.com



19

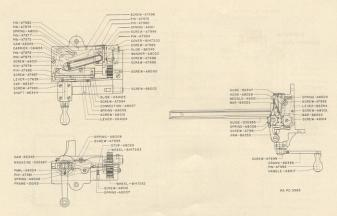


PLATE NO. 14 - Browning Belt Filling Machine, M1918